

Step-by-Step Guide: Individual Membership Renewal Guide

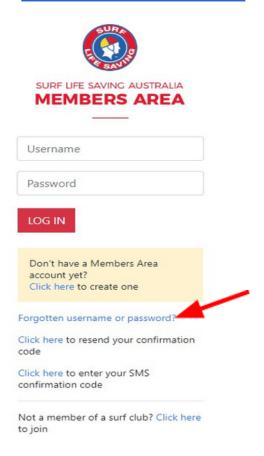
Renewals are not automatic.

All applications are manually processed by the Bronte SLSC office. During peak season, this may take time. Please read this guide careful before contacting the office.

LOG IN TO THE SLSA MEMBERS AREA

Go to https://members.sls.com.au and log in.

- Forgotten your login? Click "Forgotten username or password"
- You can reset via email or SMS details must match those in Surfguard.
- Not sure what's in the system? Email membership@brontesurfclub.com.au



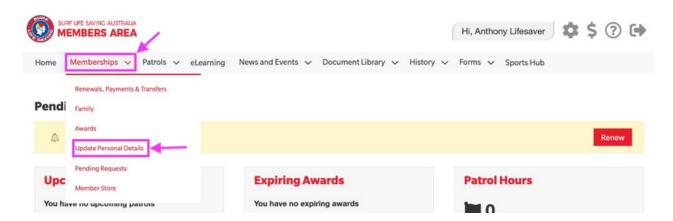
RENEWING INDIVIDUAL MEMBERSHIP

Once you have logged into the Members Area, the system home page will provide a 'Renew membership for Bronte' link.

- 1. Log in to https://members.sls.com.au
- 2. Update your personal details:

Go to Memberships > Update Personal Details

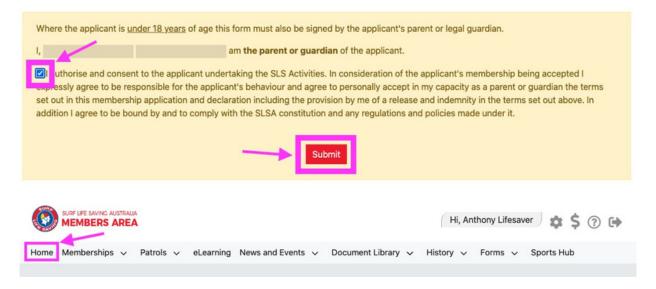
- Check your email, mobile, home address, and emergency contact
- Tick the declaration box and click **Submit** (only if you made changes)

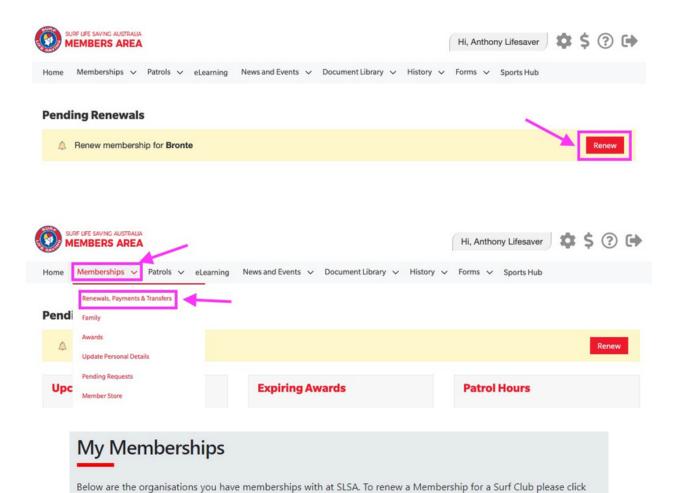


- 3. Renew your membership:
 - o From the Home tab, click Renew membership for Bronte
 - If you don't see the link, go to:

Memberships > Renewals, Payments & Transfers

Then click Renew under Bronte Surf Lifesaving Club





If you would like to APPLY FOR MEMBERSHIP at a new organisation, please click Join / Transfer to a new

SURF CLUBS

on the "Renew" link.

organisation.



Ensure 2025/2026 is selected, then click Submit



5. Choose your membership fee:

Select your current category from the list

■ To change category, contact Bronte SLSC office

RENEW

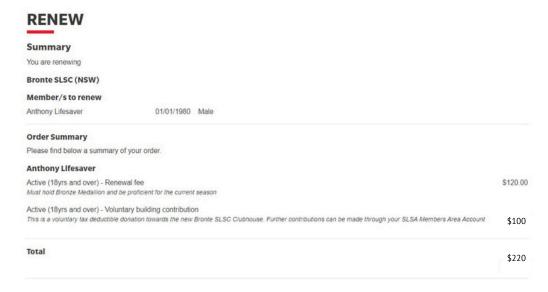
Please select your desired Renewal Fee(s) from the options available below:



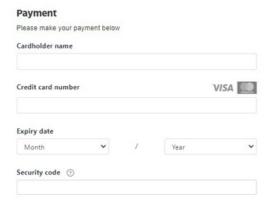
6.

Addon Fees Anthony Lifecaver Sci.0.00 - Active (18yrs and over) - Annual gym fee This is a flat fee for the period the current building remains operational. No refunds will be provided on the closure of the building. Member must meet the conditions of Active membership to be eligible for gym access. 1 \$100 - Active (18yrs and over) - Voluntary building contribution This is a voluntary tax deductible donation towards the new Bronte SLSC Clubhouse. Further contributions can be made through your SLSA Members Area Account Previous

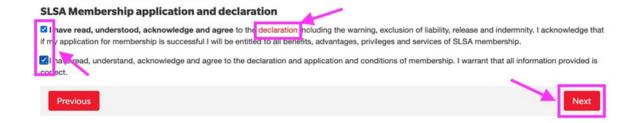
7. A summary of your renewal and associated membership fees will be displayed. Check the details are correct.



8. Enter your credit card details



 Tick the two declaration checkboxes. We recommend that you view the membership terms and conditions by clicking on the 'declaration' link (particularly take note of clause 8 – Use of image).
 Click the NEXT button.



You have now completed all required steps to join a new member to Bronte SLSC and add them to your Family Group. You will receive a notification once the application has been processed and confirmed by the Bronte SLSC office team. Please note that this is a manual process and can take time, particularly when registrations open. Your patience and understanding are greatly appreciated.