

# Step-by-Step Guide: Adding a New Member to Your Family Group - Bronte SLSC

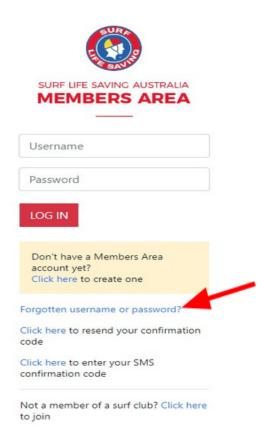
For new members who have never belonged to any surf club.

Please read this guide first before contacting the office.

The registration system is not instant. Approvals take time due to a manual backend process, especially at the start of the season.

# Log in to the SLSA Members Area

- Go to https://members.sls.com.au
- Enter your username and password
- If you have forgotten your login:
  - o Click the "Forgotten username or password?" link
  - o Reset via your email or mobile (must match what's in the SurfGuard system)
  - o If unsure, please contact the office to check your records.



#### ADDING A NEW MEMBER TO YOUR FAMILY GROUP

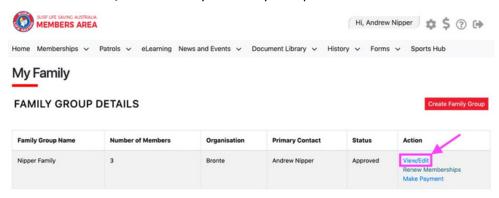
Note: This guide is for brand-new members only.

If the person is already a Bronte member, skip to Step 3 and select 'Add Existing Member' instead of 'Join New Person'

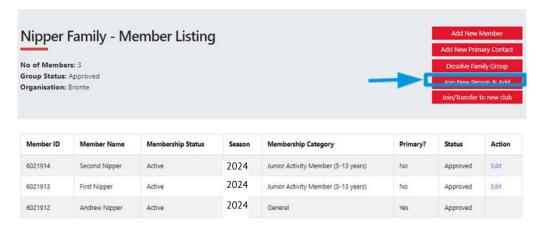
1. Click on the "Membership" tab and select "Family".



2. Click on the "View/Edit" next to your Family Group



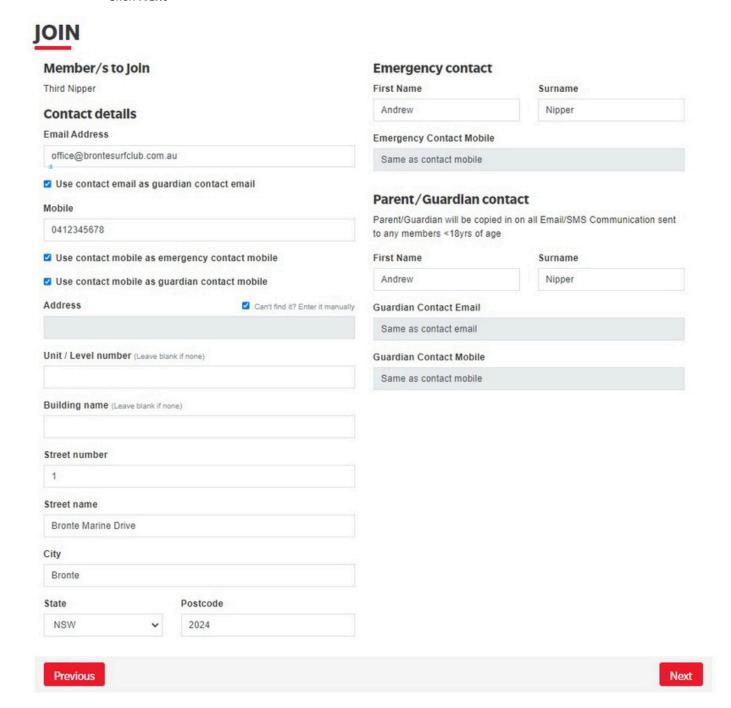
3. Click on the red "Join New Person & Add" button



- 4. Fill in the new member's personal details
  - > Click Next



#### > Click Next



\$100.00

- 6. Select the correct Membership Category & Fee from the dropdown
  - > Click Next

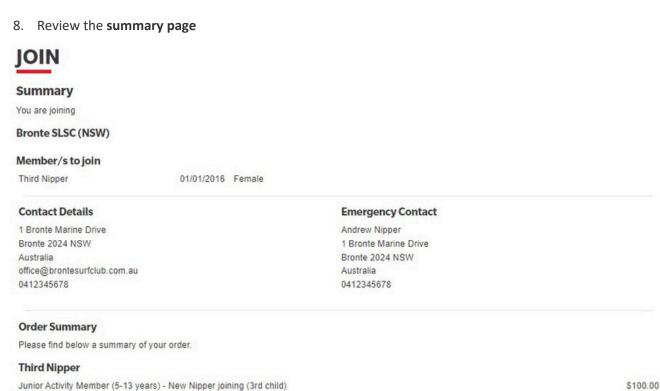


Please select your desired Joining Fee(s) from the options available below:



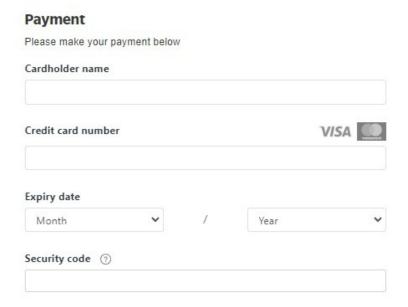
- 7. Choose any Add-ons (eg. building donation etc)
  - > Note: No Add-ons for Nipper members
  - > Click Next





9. Enter your credit card details

Total



#### 10. Tick the three declaration boxes

> We recommend reading the Terms (especially Clause 8 - Use of Image)

## SLSA Membership application and declaration

	I have read, understood, acknowledge and agree to the declaration including the warning, exclusion of liability, release and indermnity. I acknowledge that ny application for membership is successful I will be entitled to all benefits, advantages, privileges and services of SLSA membership.		
it			
I,	I, Andrew Nipper	am the parent or guardian of the applicant.	
E	I authorise and consent to the applicant undertaking the SLS Activities. In consideration of the applicant's membership being accepted I expressly agree to		
t	responsible for the applicant's behaviour and agree to personally accept in my capacity as a parent or guardian the terms set out in this membership		
ar plication and declaration including the provision by me of a release and indemnity in the terms set out above. In addition I agree to be bound by and to comply with the SLSA constitution and any regulations and policies made under it.			
		E	l have read, understand, acknowledge and agree to the declaration and application and conditions of membership. I warrant that all information provided is
C	correct.		

#### 11. Click Next to submit

## WHAT HAPPENS NEXT

You are done!

- The Bronte office will review and approve the membership manually
- This may take up to 15 days
- You will receive an email once the application is approved

## **NEED HELP?**

Still stuck? Contact:

membership@brontesurfclub.com.au